BATTERY

The programmer is fitted with a non-rechargeable, long life battery, which will maintain the programmed time settings for a minimum of ten months with the supply disconnected. THIS SHOULD BE SUFFICIENT TO COVER POWER INTERRUPTIONS DURING THE LIFE OF THE UNIT. During power interruptions the display will be blank, after 3 days the current time of day will be lost. These measures are to prolong the battery life.

SERVICE AND REPAIR

This programmer is NOT user serviceable. Please do not dismantle the unit. In the unlikely event of a fault developing please refer to the RESETTING THE PROGRAMMER section of this user guide located on page 2. If this fails to resolve the problem please contact a local heating engineer or a qualified electrician.

QUESTIONS AND ANSWERS

The unit display has become frozen	This could be due to local electrical interference. Using the RESET procedure may rectify the fault.
The indicator neon fails to illuminate	Using the RESET procedure may rectify the fault. If the problem persists the programmer will need replacing.
The indicator neon will illuminate but the pump and/or boiler fails to operate	This may indicate a problem elsewhere in your system; E.g. A zone valve, etc. please contact a registered installer for advice.
There is no display on the programmer	Try the RESET procedure on page 2, if this fails to rectify the problem please have the mains supply checked
How do I know if the programmer is still under warranty	The CentaurPlus range comes with a 2 year guarantee from the date of manufacture. This date is located on the rear of the unit, indicated by a month over a year
How is the programmer removed from the wall	WARNING: The CentaurPlus programmer must only be removed from it's backplate by either a qualified electrician or heating engineer; The programmer plugs in to a 6 pin backplate located on the rear of the unit and is secured using 2 screws located on the bottom surface of the unit. Undo these screws and pull forward and up in an arc motion

Email: sales@horstmann.co.uk Website: www.horstmann.co.uk

Horstmann Controls Limited Bristol BS4 1UP

Œ

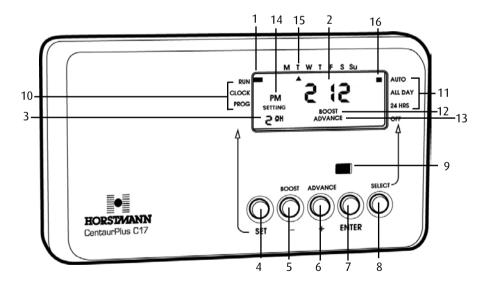
LEAFLET No P60496 ISSUE 5



Horstmann CentaurPlus - Single Channel Programmers Offer up to three programmed operating periods per day, seven days a week, with Hot water Boost and Heating Advance control on a fully pumped system.

The following are some of the easy to operate features:-1 Hour Boost Flexible 7 Day Control Advance gives instant On/Off override Up to 3 On/Off periods per 24 Hour operation. Programme options: Auto / All day / 24 Hours / Off

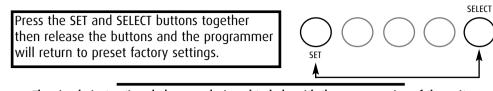
FRONT VIEW OF PROGRAMMER



1.SET indicator 2.Time of day 3.Switch Period symbol 4.SET Button 5.BOOST or adjust (-) button 6.ADVANCE or adjust (+) button 7.ENTER Button 8.SELECT or COPY button 9.System ON indicator 10.SET positions 11.PROGRAMME positions 12.BOOST symbol 13.ADVANCE symbol 14.AM/PM symbol 15.Day of week indicator 16.PROGRAMME indicator

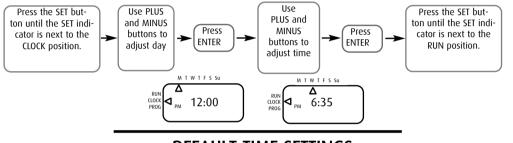
RESETTING THE PROGRAMMER

Electronic equipment can in some circumstances be affected by electrical interference. If the programmer's display becomes frozen or scrambled; or if you wish to revert back to the default time settings please use the following procedure.



The simple instructions below are designed to help with the programming of the unit.

SETTING DAY AND TIME OF DAY

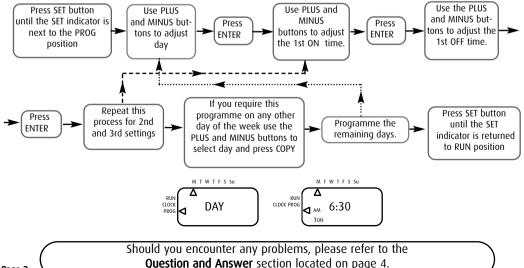


DEFAULT TIME SETTINGS

The default factory settings are shown, however if you wish to change these proceed as instructed below.



SETTING THE ON AND OFF TIMES



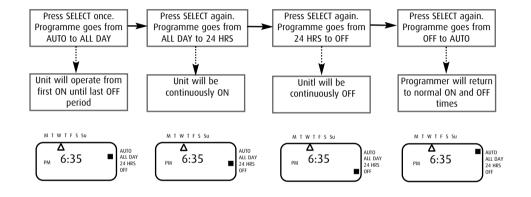
INFORMATION AND ADVICE

Programming ON/OFF times

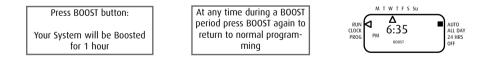
If a period is not required it can be cancelled by setting the ON and OFF settings to the same time. Example ON 10:00am OFF 10:00am

SPECIAL FEATURES

The SET indicator must remain in the RUN position for the following instructions.



BOOST FUNCTION - 1hour temporary override



ADVANCE FUNCTION - Brings forward next on or off operation

